#### Fear versus Possibility

So, first of all, let me assert my firm belief that **the only thing we have to fear is ... fear itself** — nameless, unreasoning, unjustified terror which paralyzes needed efforts to convert retreat into advance.

In every dark hour of our national life a leadership of frankness and of vigor has met with that understanding and support of the people themselves which is essential to victory. And I am convinced that you will again give that support to leadership in these critical days.

Franklin D. Roosevelt, 1933

# Fear of What?

Fear that we are doomed

- Therapists specializing in Climate Depression

- Fear that technofixes are the problem
- Fear that achieving NetZero is impossible
- Fear of nuclear anything
  - Had to change Nuclear Magnetic Imaging to MRI
  - Invisible poisons that last forever
  - Reactors exploding as A-bombs in our back yard

# Neuroscience of Nuclear Fear Total Immune system has two aspects

- Physical Immune System
  - T-cells and antibodies
    - Protects after a pathogen has gained entry
- Behavioral Immune System
  - From deep evolutionary ancestry
  - Searches environment for possible disease sources
    - Aims for very low "Missed Targets"
    - Necessarily has high "False Alarm Rate"
  - Bodily reactions
    - Disgust
    - Fear
    - Avoidance
  - Once triggered, it's difficult to turn off

See Needle Points by Norman Doidge:

https://www.tabletmag.com/sections/science/articles/needle-points-vaccinations-chapter<sup>3</sup>one

## Just the Facts...

- I grew up in a good liberal Democrat family
  - Just provide the facts, and
  - People will do the right thing
- But, world wide, many have developed deep immune response to nuclear anything
  - Guilt over bombing of Japan
  - Nuclear accidents creating invisible poisons
  - Deliberate stoking of fear by organizations
    - Ubiquitous photos of mushroom clouds
    - Claims of contaminating local dairies and milk supplies
    - Loss of trust in social systems
  - I was among the doubters, especially after Fukushima

# My Turning Points

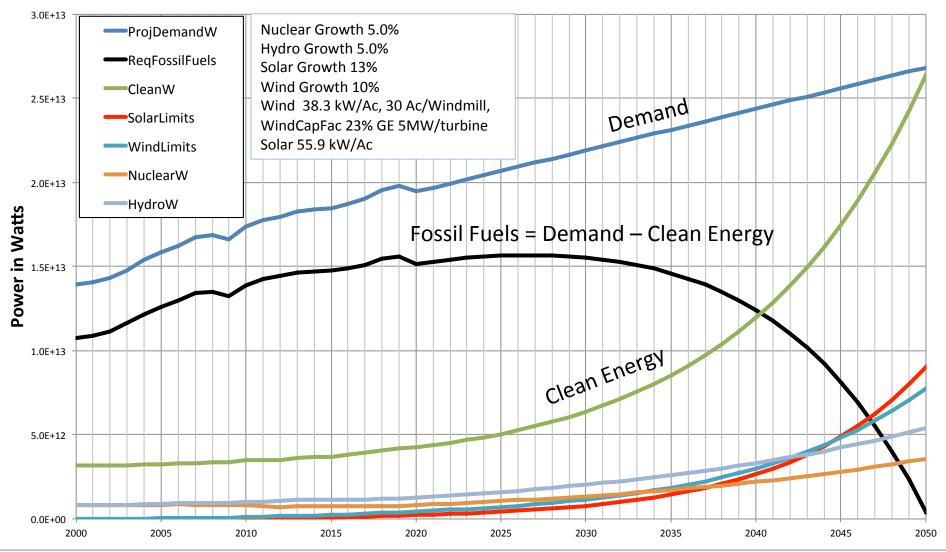
- Agreed to lead a TED TALK TUESDAY
- Chose Nuclear Power as topic
  - Stewart Brand & Mark Jacobson (2010)
    - Debate: Does the world need nuclear energy?
    - <u>https://www.ted.com/talks/</u> <u>stewart\_brand\_mark\_z\_jacobson\_debate\_does\_the\_world\_need\_nuclear\_energy?language=en</u>
  - Bill Gates (2010)
    - Innovating to Zero
  - David McKay
    - A Reality Check on Renewables
  - Stewart Brand (2009)
    - Four Environmental Heresies
- I was persuaded by new facts—Stewart Brand converted

### Fear 1: Is NetZero by 2050 Possible?

I showed a model with settable growth rates for all primary global energy sources

- Numerous scenarios where net zero is feasible
- Based on annualized averages
  - Necessary but not sufficient
- Challenge arises when we look at daily usage

#### Plausible to Eliminate Fossil Fuels by 2050:



# National Academies of Science, Engineering, Medicine

#### BASED ON SCIENCE

Is it possible to achieve net-zero emissions?

#### CLAIM

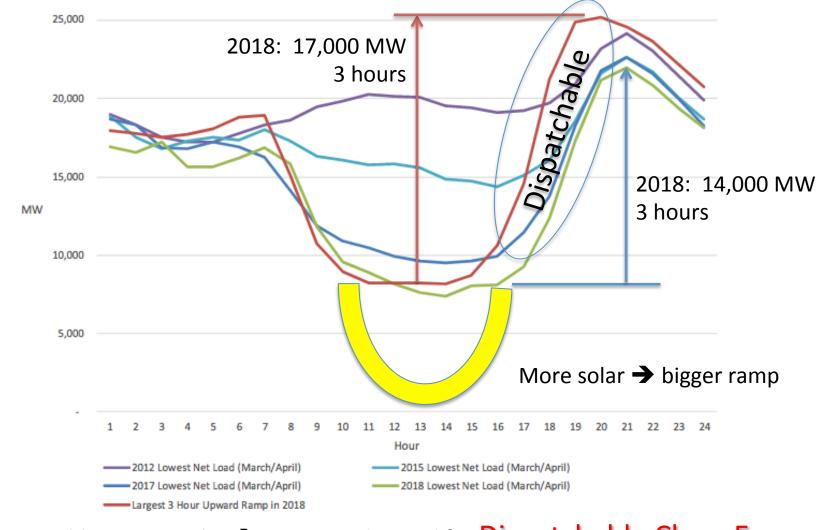
It is technologically feasible for the United States to achieve net-zero greenhouse gas emissions by 2050.

#### FINDING

TRUE. Available technologies could allow the United States to achieve netzero emissions by 2050. This would require rapid and widespread changes in policy and investment across many sectors of society and participation and commitment by government, industry, and individuals.

https://www.nationalacademies.org/based-on-science/is-it-possible-to-achieve-net-zero-emissions<sup>8</sup>

#### Daily Challenge California (Solar) Duck Curve



#### Adding more solar -> increases demand for Dispatchable Clean Energy

Source: Developed by Energy Commission staff using data from the California ISO

# **Dispatchable Clean Energy Sources**

- Hydro
- Pumped Hydro
- Batteries
- Geothermal
- Nuclear

## California's Duck Curves Projected to 2030 including Demand Response

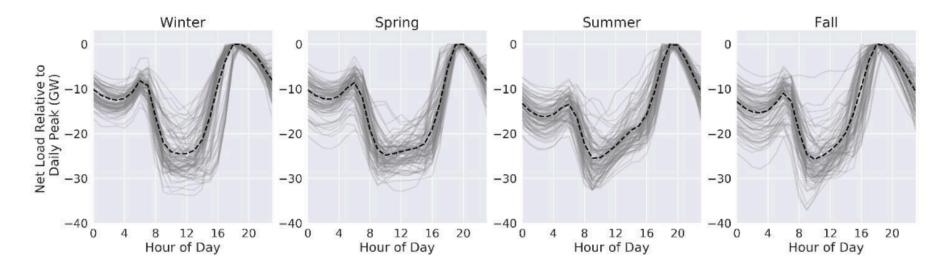


Figure 3-11. Forecasted system-level net load (gross demand less solar and wind generation) for 2030, normalized to each curve's peak value, in each day of the year (solid gray lines) and averaged by season (dashed black lines). There is evident variability in the size of the morning and evening ramps, both seasonally and from day to day within each season.

- Dispatchable Energy includes CO<sub>2</sub> emitting GAS
- Need Dispatchable Clean Energy (DCE) for ramps

11

https://eta-publications.lbl.gov/sites/default/files/ca\_dr\_potential\_study\_\_phase\_3\_-\_shift\_-\_final\_report.pdf

# Nuclear Fear: The Main Issues

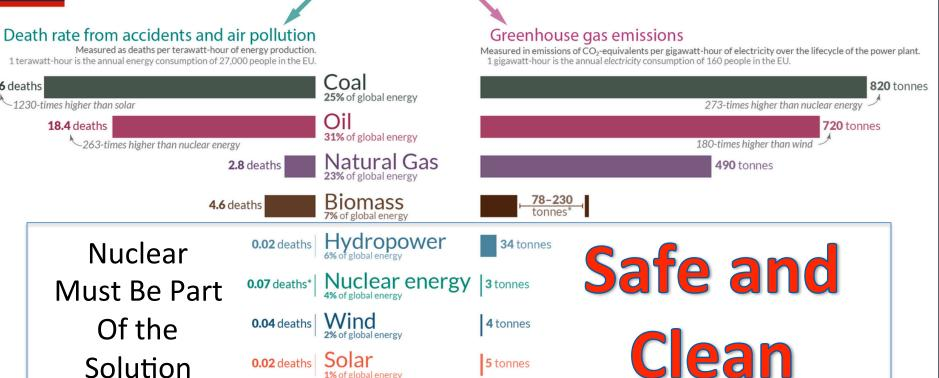
- 1. Safety
- 2. Waste
- 3. Proliferation
- 4. Cost
  - a. Levelized Cost of Electricity (LCOE) in \$/MW
  - b. Installation
- 5. Deployment time

# Safety

- All 3 reactor failures → loss of cooling
  - And human blunders
  - AC power required to run cooling water pumps
  - Chernobyl released significant radioactive isotopes
  - Fukushima after effects are below safe limits
  - Three Mile Island released near zero
    - No measureable radiation above natural background
- All new reactors are passively cooled
  - Natural processes are sufficient to prevent any meltdowns
- And NO, it is impossible for a nuclear reactor to blow up
  - Bomb grade Uranium is 90% U235
  - LWRs use fuel enriched to 3%-5% U235
  - Advanced reactors will use High Assay Low Enriched Uranium fuel
    - Enriched to about 20%

# Nothing to Fear but Fear Itself

Our World What are the safest and cleanest sources of energy? in Data



\*Life-cycle emissions from biomass vary significantly depending on fuel (e.g. crop resides vs. forestry) and the treatment of biogenic sources.

\*The death rate for nuclear energy includes deaths from the Fukushima and Chernobyl disasters as well as the deaths from occupational accidents (largely mining and milling).

1% of global energy

Energy shares refer to 2019 and are shown in primary energy substitution equivalents to correct for inefficiencies of fossil fuel combustion. Traditional biomass is taken into account.

Data sources: Death rates from Markandya & Wilkinson (2007) in The Lancet, and Sovacool et al. (2016) in Journal of Cleaner Production;

Greenhouse gas emission factors from IPCC AR5 (2014) and Pehl et al. (2017) in Nature; Energy shares from BP (2019) and Smil (2017).

OurWorldinData.org - Research and data to make progress against the world's largest problems.

24.6 deaths


Licensed under CC-BY by the authors Hannah Ritchie and Max Roser.

**Q Q** 

# Waste

- Very little waste compared to coal
- Waste is safely stored on site awaiting
  - Burning as fuel in advanced reactors
  - Dry Cask Storage → casks are ≈indestructable
    - See Illinois Energy Professor <u>https://www.youtube.com/watch?v=KnxksKmJa6U</u>
- Zero waste has been released by commercial reactors

## Dry Cask Storage



By Nuclear Regulatory Commission - http://www.nrc.gov/reading-rm/photo-gallery/index.cfm? &cat=Nuclear\_Reactors, Public Domain, https://commons.wikimedia.org/w/index.php?curid=3429615

# Coal: 10,000 tons/day @ 1 GW

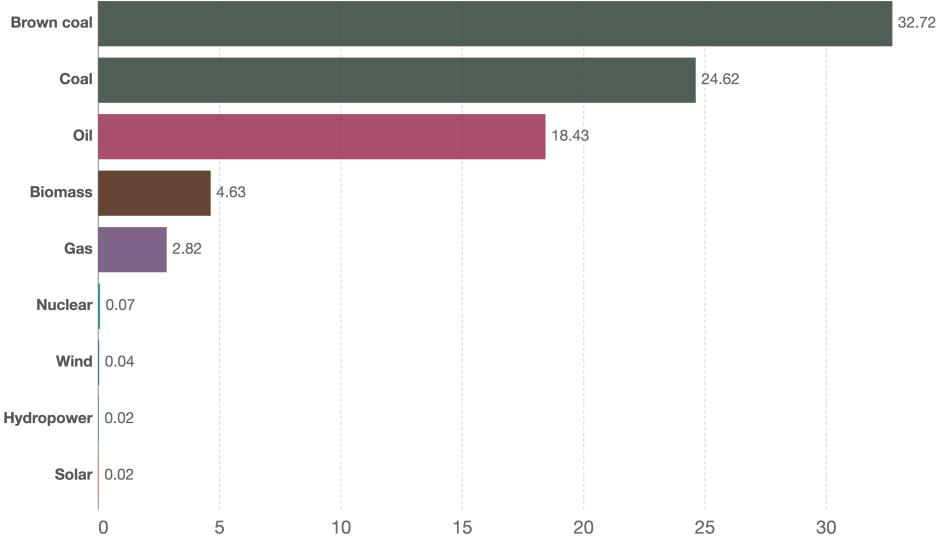


### **Coal Ash Storage Problems**




#### Death rates from energy production per TWh

Death rates are measured based on deaths from accidents and air pollution per terawatt-hour (TWh).



Our World in Data



https://www.nrdc.org/onearth/coal-ash-hazardous-coal-ash-waste-according-epa-coal-ash-not-hazardous-waste 20



# Proliferation

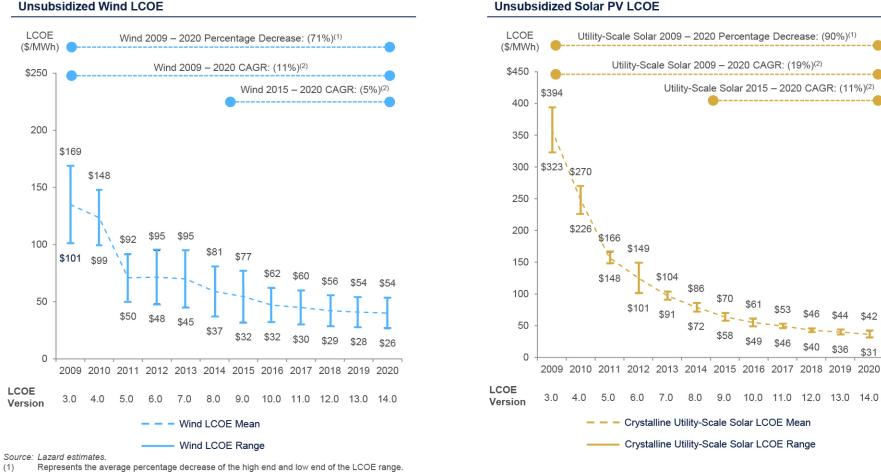
- nuclear proliferation, the spread of nuclear weapons, nuclear weapons technology, or fissile material to countries that do not already possess them. The term is also used to refer to the possible acquisition of nuclear weapons by terrorist organizations or other armed groups.
- Non Proliferation Treaty has worked
- FUSION is the long term answer

# Cost of Nuclear Energy

- Capital cost to build the plant
- Cost per MWh compared with Wind and Solar

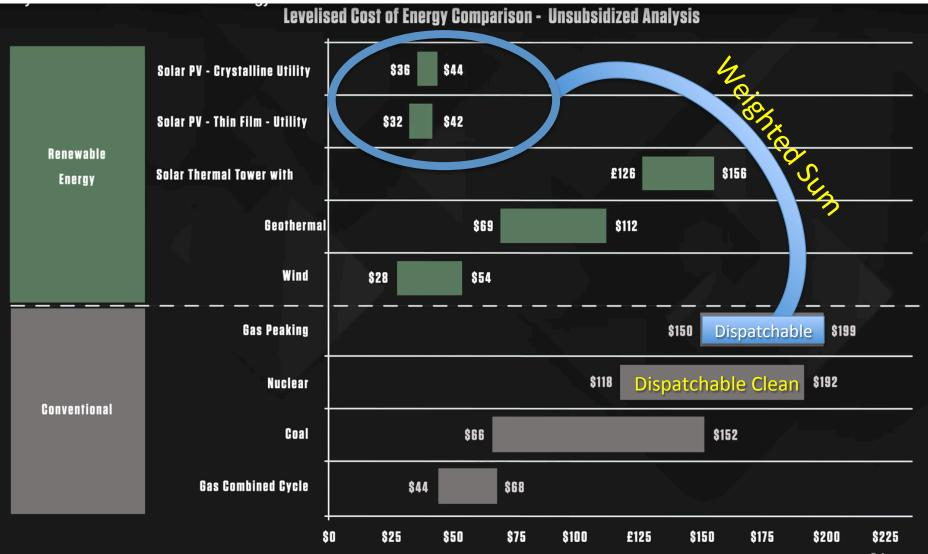
## History of Renewable Costs

In light of material declines in the pricing of system components and improvements in efficiency, among other factors, wind and utility-scale solar PV have exhibited dramatic LCOE declines; however, as these industries have matured, the rates of decline have diminished



(2) Represents the average compounded annual rate of decline of the high end and low end of the LCOE range.

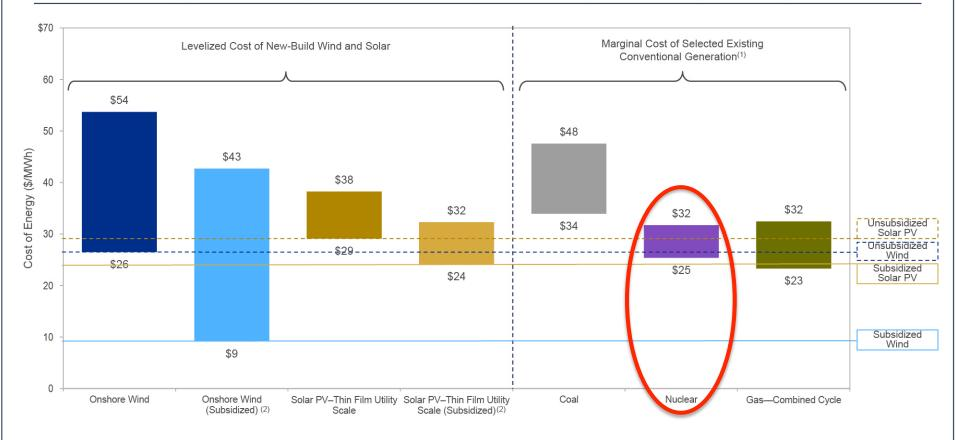
# Cost in \$/MWh



24

# Levelized Cost of Energy Comparison

Certain renewable energy generation technologies have an LCOE that is competitive with the marginal cost of existing conventional generation



Source: Lazard estimates.

Note: Unless otherwise noted, the assumptions used in this sensitivity correspond to those used in the global, unsubsidized analysis as presented on the page titled "Levelized Cost of Energy Comparison—Unsubsidized Analysis". (1) Represents the marginal cost of operating fully depreciated gas combined cycle, coal and nuclear facilities, inclusive of decommissioning costs for nuclear facilities. Analysis assumes that the salvage value for a decommissioned gas combined cycle or coal asset is equivalent to its decommissioning and site restoration costs. Inputs are derived from a benchmark of operating gas combined cycle, coal and nuclear assets across the

U.S. Capacity factors, fuel, variable and fixed operating expenses are based on upper and lower quartile estimates derived from Lazard's research.

(2) The subsidized analysis includes sensitivities related to the TCJA and U.S. federal tax subsidies. Please see page titled "Levelized Cost of Energy Comparison—Sensitivity to U.S. Federal Tax Subsidies" for additional details.

#### https://www.lazard.com/perspective/lcoe2020

# Time Until Deployment

- Cost overruns usually due to delays
  - Construction loan interest can doom a project
  - Design changes during construction
- NuScale first of kind goal—2029-2030
- Other new designs after 2030
- Fear not—we will need lots of clean energy from 2030 to 2050
- After Net Zero we still need to reduce CO2 in the atmosphere and oceans

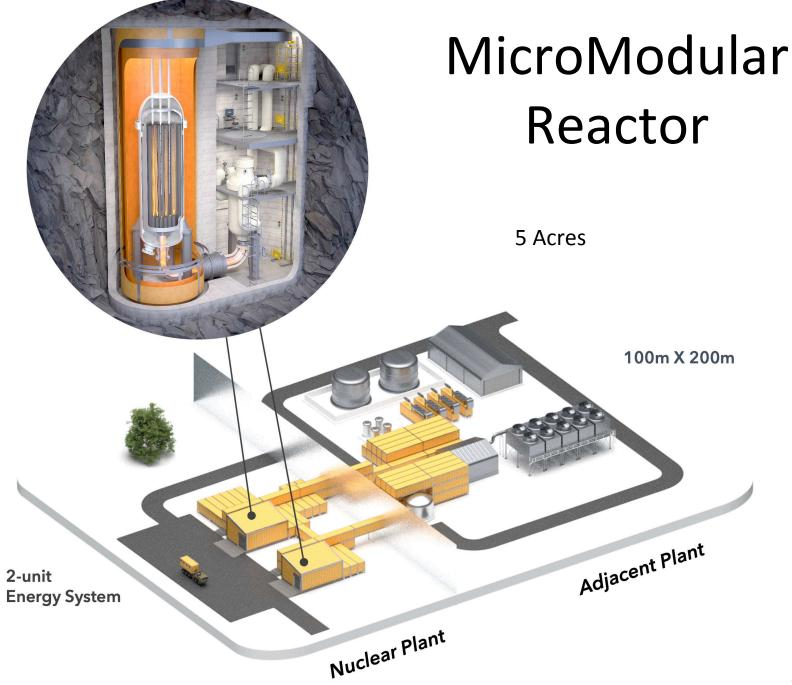
# Nuclear has a Vital Role: Dispatchable Clean Energy

- All Advanced Reactors can Load Follow
  - Respond to Dispatch Commands from grid operator
    - Generation UP, Generation DOWN
- Baseload is a special case of **Dispatchable** Follow Seasonal Variations in Baseload Demand
- California imports energy to match Duck Ramp

   Ramp get bigger with more solar penetration
- Nuclear has an essential role in decarbonization
   Fission and then FUSION

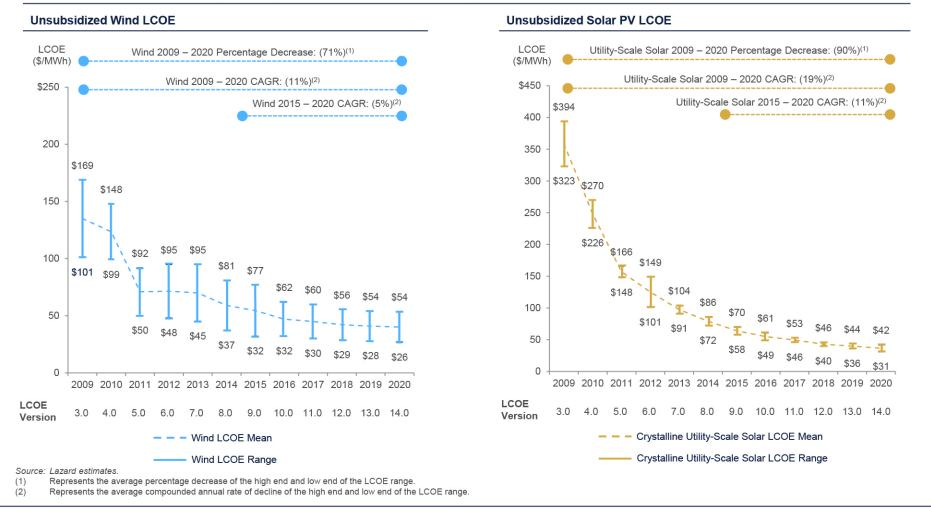
### Waste--

- Water cooled reactors use Low Enriched fuel
  - Natural Uranium ore is 99.3% U<sub>238</sub> & .7% U<sub>235</sub>
  - Low Enrichment increases U<sub>235</sub> to 3%-5%
  - Light Water Reactor (LWR) "spent fuel"
    - 95% U238
    - 3% fission products
    - 1% unburned U235
    - 1% Plutonium (Pu239 half life 24,100 years)
    - Trace levels of long lived "Transuranics"
- Advanced Reactor Waste is Fission Products
  - All U238 converts to Plutonium and is burned
  - Transuranics are burned as fuel
  - Thorium fuel makes no Transuranics
  - Much less total volume ( ≈ .1%)
  - Decays to safe levels in under 500 years
- Manageable Problems



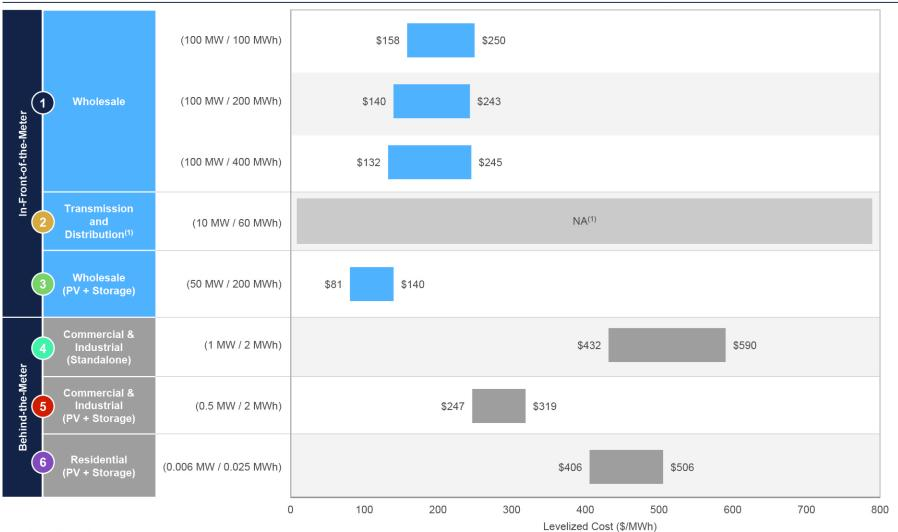
## **Unsubsidized Costs of Renewables**

In light of material declines in the pricing of system components and improvements in efficiency, among other factors, wind and utility-scale solar PV have exhibited dramatic LCOE declines; however, as these industries have matured, the rates of decline have diminished



#### https://www.lazard.com/perspective/lcoe2020

# Unsubsidized Levelized Cost of Storage



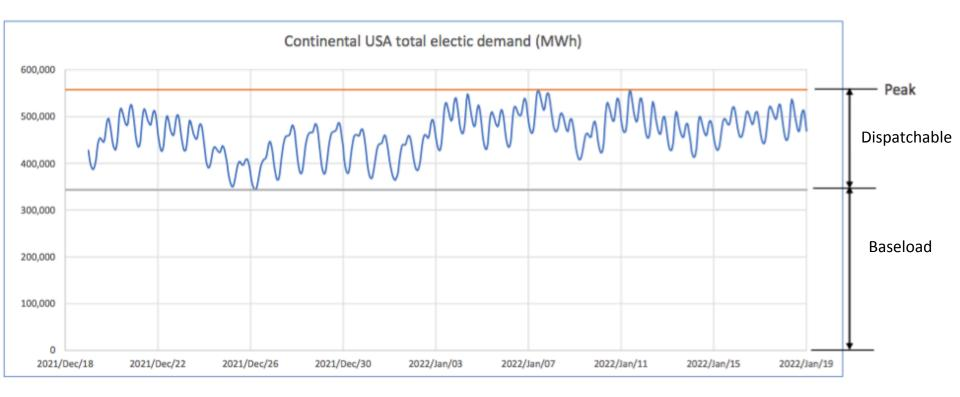
Source: Lazard estimates.

(1) Given the operational parameters for the Transmission and Distribution use case (i.e., 25 cycles per year), certain levelized metrics are not comparable between this and other use cases presented in Lazard's Levelized Cost of Storage report. The corresponding levelized cost of storage for this case would be \$2,025/MWh - \$2,771/MWh.

#### https://www.lazard.com/perspective/lcoe2020

### **Coal Waste**





# **Fission Reactor Requirements**

- Safe
  - No radiation leaks
  - No possibility of melt down
- Minimum Waste
  - Quantity (.1% to .01% of LWR waste volume)
  - Storage-life (300-500 years)
- No possibility of weapons grade materials
  - Burn process does not produce Pu239