


Tech Tuesday


Android Basics

Jefferson County Library District 3/14/23

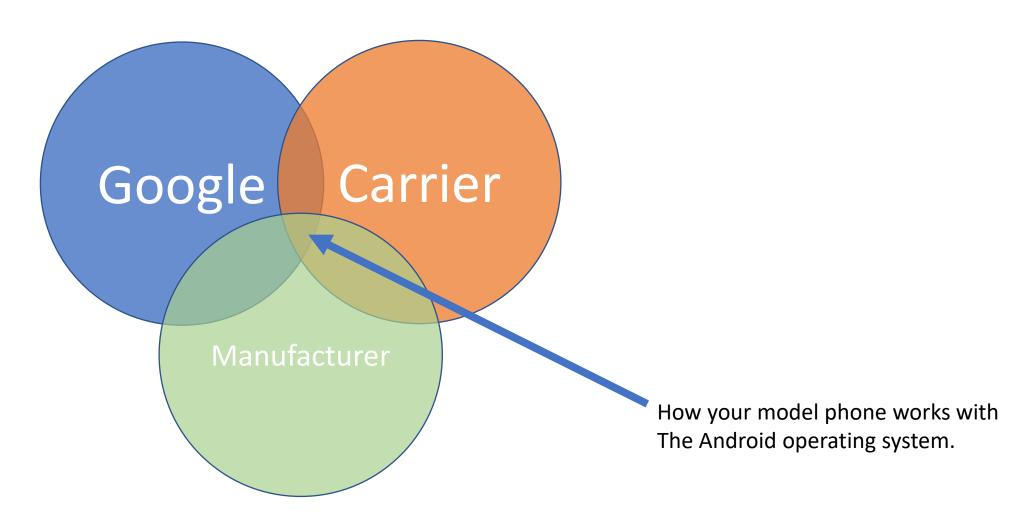



Agenda for today

- Provide a Brief Background of the Android Operating System
- Discuss the relation between Google, Carrier and Device Manufacture in creating your android experience
- Explore common gestures, buttons and system settings
- Finding help on the internet
- Hands on practice




Google, Carrier and Manufacturer






Gestures, Buttons and Layout

- 1. Swipe, Tap Press and Hold.
- 2. Buttons Physical and Virtual
- 3. Lock Screen Wake up the phone
- 4. Notification
- 5. Pin/Passwords/FaceID...
- 6. Home Screen
 - 1. Notification Area and quick settings
 - 2. Widgets
 - 3. Apps
- 7. Play Store where you go to get apps




Settings

- Quick settings
 - WiFi
 - Bluetooth
 - Flashlight
- Display
 - Lock Screen
 - Brightness
 - Font Size
 - Screen Timeout



Settings Continued

- About Phone
 - Device Name
 - Phone Number
 - Android Version
- Apps
 - Apps
 - Updates
 - Uninstall



Resources

- https://knowyourmeme.com/photos/1937934-google
- https://edu.gcfglobal.org/en/androidbasics/
- Searching for answers

Phone Model + Android Version + Carrier

If the question is about an app on the phone use the term App or Mobile in the search as well.

It is often a good idea to limit the time on the search.